Scottish Local Government Finance Statistics (SLGFS) 2022-23 Key Facts



How much did local authorities spend on services in 2022-23?

Revenue expenditure is the cost of delivering services each year.

Gross **service expenditure** is total expenditure on services in year minus internal transfers.

Gross **service income** is total income authorities receive from services, such as service specific grants or income generated through fees, etc.

Net revenue expenditure is gross service expenditure minus gross service income. It reflects the amount of service expenditure to be funded by general funding or reserves.

How did local authorities fund services in 2022-23?

General funding is largely made up of the General Revenue Grant (GRG), Non-Domestic Rates (NDR) and Council Tax.

Local authorities use general funding to meet their net revenue expenditure on services and any other revenue expenditure that is not directly related to services, such as repayment of debt.

In 2022-23, local authorities' expenditure was **less** than their general funding. This **surplus** was added to local authorities' reserves.

Net Revenue Expenditure in 2022-23 by service, £ millions



Gross Service Expenditure

- Gross Service Income

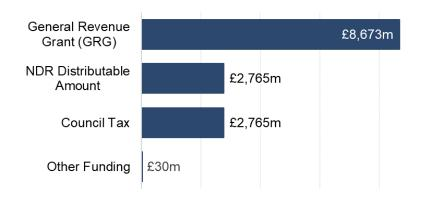
Net Revenue Expenditure

£23,391 million

- £10,440 million

£12,951 million

General Funding in 2022-23 by source, £ millions



General Funding

- Net Revenue Expenditure
- Non-Service Expenditure

Surplus added to Reserves

£14,233 million

- £12,951 million
 - £1,184 million

£98 million

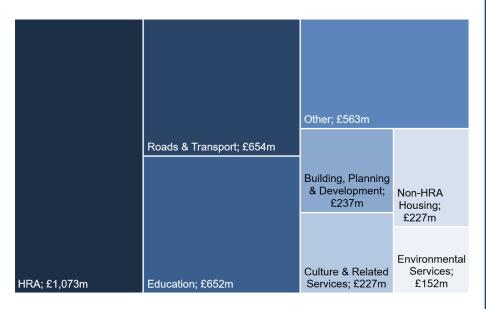


Scottish Local Government Finance Statistics (SLGFS) 2022-23 Key Facts



Capital Expenditure in 2022-23 by service, £ millions

Please note that 'Other' includes Social Work, Central Services and Trading Services.



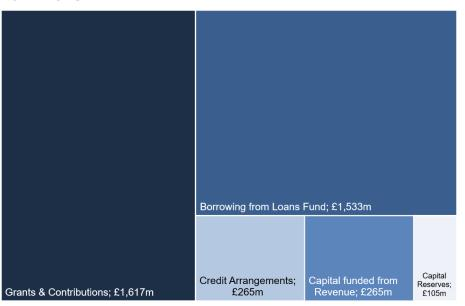
What was the value of capital investment in 2022-23?

Capital expenditure is expenditure that creates the buildings and infrastructure necessary to provide services, such as schools, flood defence, roads and vehicles.

Capital expenditure also includes capital grants or loans to third parties funded from borrowing.

Total Capital Expenditure = £3,786 million

Financing of Capital Expenditure in 2022-23 by source, £ millions



How did local authorities finance the £3,786 million of capital expenditure incurred in 2022-23?

Local authorities can finance capital expenditure in a number of ways. The main sources of financing in 2022-23 were:

- Grants & contributions, including those from the Scottish Government;
- Borrowing; and
- Use of revenue reserves.



Scottish Local Government Finance Statistics (SLGFS) 2022-23 Key Facts



What reserves did local authorities have at 31 March 2023?

Usable reserves are local authorities' surplus income from previous years. This can be used to finance future revenue or capital expenditure.

The **General Fund** is the main usable **revenue** reserve, although there are other reserves that local authorities may be able to use.

There are also two usable capital reserves.

What debt did local authorities have at 31 March 2023?


When a local authority borrows money or uses a credit arrangement to finance capital expenditure, a **debt** is created.

Local authorities have to repay this debt from future revenues.

In 2022-23, local authorities repaid £53 million of debt.

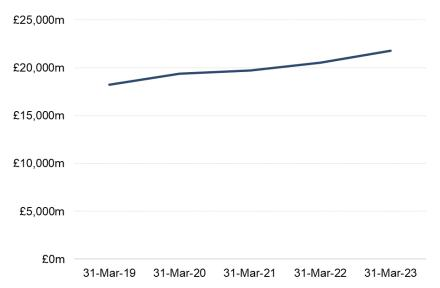
Usable Reserves at 31 March 2023, £ millions

'Other' revenue reserves includes the Insurance Fund.



Usable Reserves at 31 March 2023 = £4,532 million

Total Debt at 31 March from 2018-19 to 2022-23, £ millions



Total Debt at 31 March 2023 = £21,801 million