

Justice Analytical Services (JAS)
Safer Communities and Justice Statistics Monthly Data
Report

October 2023 edition

Published 26<sup>th</sup> October 2023

### Introduction

This report provides an overview of a number of important justice and safer communities statistics. Data has been gathered from a number of different sources and may be subject to future revision as more recent data becomes available.

Any newly updated summary statistics are preceded by \* New \* and are also marked in yellow background.

### Contents

Introduction	2
How crime flows through the Justice System	4
Summary statistics on crime in general	5
Summary statistics on policing	8
Summary statistics on hate crime	g
Summary statistics on drugs	10
Summary statistics on community safety	11
Further detail on fire statistics	12
Summary statistics on criminal and civil proceedings	13
Summary statistics on journey times in the Scottish criminal justice system	17
Summary statistics on prisons	20
Time on Remand to Date	22
Remand Arrival Offences	23
Sources and further information	24

# How crime flows through the Justice System

Incident reported

Crime classified & suspect charged Incident is reviewed by Police to determine if it is a crime. If a crime, Police charge suspect (where possible) and issue:

- a Fixed Penalty Notice or Recorded Police Warning,
- ·a report to COPFS or
- decide on no further action.



Police report the case to COPFS The accused will be:

- Kept in custody Case called the next court day.
- Released on an Undertaking Accused told when to appear and may have bail conditions.
- 3. At liberty

If prosecuted, the accused will receive a citation stating the charge and when to appear.

Prosecutor decides if accused is prosecuted:

1. No action - e.g. not enough evidence.



Report marked by COPFS 2. Direct Measure

- An alternative to prosecution, e.g. Fiscal Fine or warning letter.
- 3. Summary prosecution JP or Sheriff Court (no jury)
- 4. Solemn prosecution Sheriff or High Court (with jury)

Case heard & court outcomes If the accused is found guilty in court, or tendered a guilty plea, then they can be given:

- Custodial Sentence
- Community Sentence
- Monetary Penalty
- Admonished/Dismissed
- 'Other' disposal

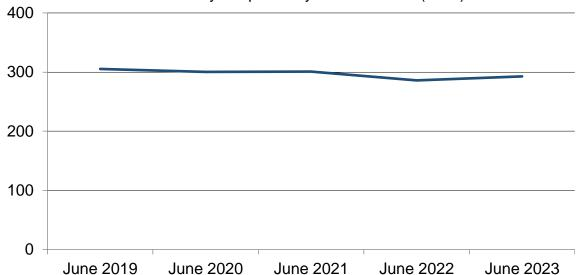


## **Crime in General**

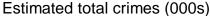
### Summary statistics on crime in general

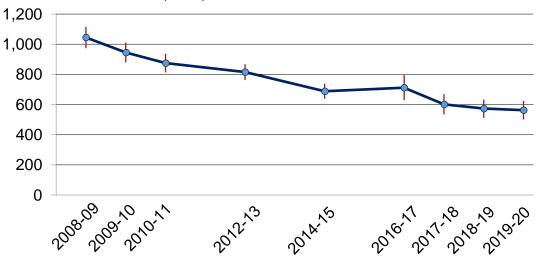
Police recorded crime is at one of the lowest levels seen since 1974 and is down 4% since the year ending June 2019. The total number of crimes recorded by the police in Scotland in the year ending June 2023 was 292,702. This is 6,728 crimes (or 2%) higher than the level recorded in the year ending June 2022.

Number of crimes recorded by the police - year to 30 June (000s)



| Crime has fallen by 46% since 2008-09. Results from the Scottish Crime and Justice Survey (SCJS) show that around 1 in 8 adults were victims of crime in 2019-20 (11.9%) compared to 1 in 5 in 2008-09 (20.4%). The estimated number of crimes fell by 46% over the same period, and by 21% since 2016-17. The SCJS detected no change in the overall victimisation rate between 2018-19 and 2019-20.





Recorded violent crime decreased in the most recent year. Non-sexual crimes of violence recorded by the police decreased by less than 1%, from 70,286 in the year ending June 2022 to 70,136 in the year ending June 2023. Common assault (down 1%) makes up the clear majority (84%) of all non-sexual crimes of violence recorded in the year ending June 2023. The SCJS showed a 39% fall in violent crime between 2008-09 and 2019-20 and that an estimated 48% of violent crime in 2019-20 was reported to the police.

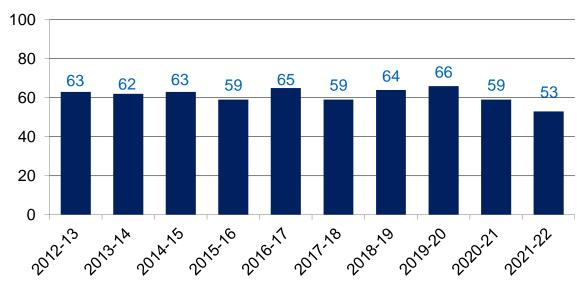
Recorded sexual crimes decreased in the most recent year. Sexual crimes decreased by less than 1%, from a high of 14,880 in the year ending June 2022 to 14,834 in the year ending June 2023. Multiple factors lie behind the long term increase in recorded sexual crime including a greater willingness of victims to come forward, more historical reporting, more online offending and the impact of new legislation. The SCJS for 2018-20 (2018-19 & 2019-20 combined) estimated that 3.6% of adults experienced at least one serious sexual assault since the age of 16, unchanged from 2008-09.

| Women more likely to experience partner abuse. The SCJS, for 2018-20, estimated that 3.2% of respondents had experienced partner abuse in the year prior to interview. A higher proportion of women than men experienced this, at 3.7% and 2.6% respectively.

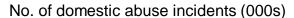
Decrease in crime clear up rate. The clear up rate for all recorded crimes was 53.3% in 2022-23, down from 54.0% in 2021-22. Crimes against society (93%), nonsexual crimes of violence (67%) and sexual crime (53%) continued to have higher clear up rates in 2022-23 than crimes of dishonesty (31%) and damage and reckless behaviour (29%).

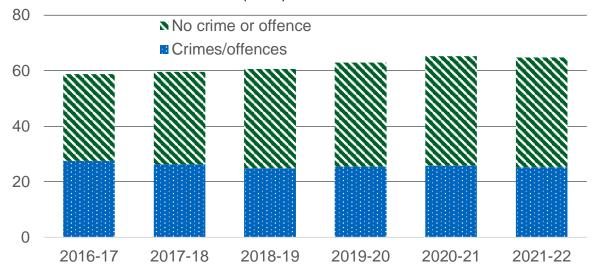
No. of victims of homicide at record low. There were 53 homicide victims recorded by the police in Scotland in 2021-22, a 16% decrease from 2012-13 and the lowest value since comparable records began in 1976.

#### Number of victims of homicide



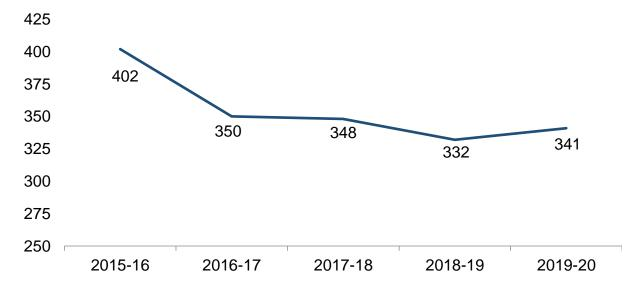
▶ Slight decrease in recorded domestic abuse incidents. There were 64,807 incidents of domestic abuse recorded by the police in 2021-22, a decrease of 1% on 2020-21. In 2021-22, 39% of all incidents recorded by the police included the recording of at least one crime or offence.





Small increase in firearm offences. Between 2018-19 and 2019-20 the number of crimes and offences in which a firearm was alleged to have been involved increased by 3% (from 332 to 341 offences). The 2018-19 and 2019-20 totals are the lowest and second lowest, respectively, since comparable records began in 1980.

Number of recorded crimes and offences where a firearm was alleged to be involved



## **Policing**

### **Summary statistics on policing**

There were 16,600 full-time equivalent (FTE) police officers in Scotland on 30 June 2023. This was 366 (+2.3%) more officers compared to the position on 31 March 2007, but 11 (-0.1%) less than on 30 June 2022.

Number of police officers (FTE) (000s)



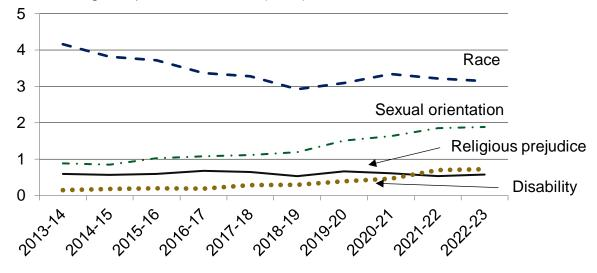
## **Hate Crime**

### Summary statistics on hate crime

Numbers stable for police recorded hate crime. Between 2014-15 & 2021-22, the number of hate crimes recorded by the police was relatively stable, at around 6,300 to 7,000. In 2021-22, 62% of hate crimes included an aggravator for race, 27% sexual orientation, 8% disability, 7% religion and 3% transgender identity.

Marginal decrease in overall hate crime charges. There was a decrease in the number of charges reported to the Crown Office and Procurator Fiscal Service in 2022-23 compared to 2021-22 for race and transgender identity. Religion, sexual orientation and disability aggravated hate crime charges saw an increase. Racial crime remains the most commonly reported hate crime, followed by crimes with a sexual orientation aggravator.

No. of charges reported to COPFS (000s)

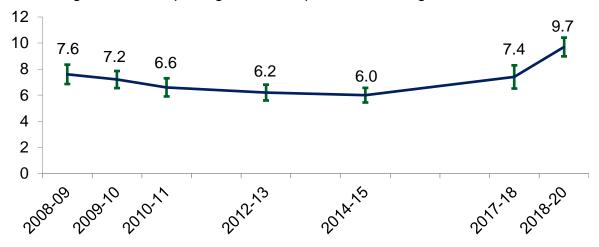


## **Drugs**

### **Summary statistics on drugs**

The proportion of adults reporting use of comparable illicit drugs has risen. Results from the Scottish Crime and Justice Survey (SCJS) show that in 2018-20, 9.7% of respondents reported taking one or more of these drugs in the 12 months prior to interview. This has increased from 7.6% in 2008-09 and 7.4% in 2017-18. The drugs listed in the survey questionnaire are the same for both 2017-18 and 2018-20, enabling a direct comparison. There was an increase from 9.5% in 2017-18 to 13.5% in 2018-20 for overall self-reported drug use in the 12 months prior to interview.

Percentage of adults reporting use of comparable ilicit drugs



To have a more comparable measure since 2008-09, the figures in this chart exclude poppers, glues, solvents, gas or aerosol and prescription only painkillers not prescribed to the respondent.

## **Community Safety**

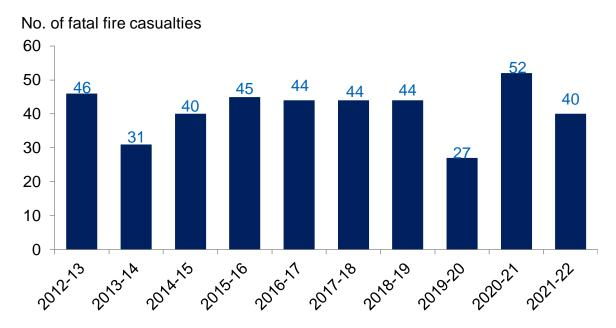
### **Summary statistics on community safety**

Improved public perception of local crime rate since 2008-09. The public feel safer in their local communities. The SCJS found that, in 2019-20, 73% of adults thought that the local crime rate had stayed the same or reduced in the past two years. This shows an improvement from 69% in 2008-09 and no change since 2018-19 (73%).

Most adults feel safe walking alone after dark. The SCJS found that over threequarters (77%) of adults said that they felt very or fairly safe walking alone in their neighbourhood after dark in 2019-20, unchanged from 2018-19 (78%) but an increase from 66% in 2008-09.

Most adults say police are doing a good or excellent job. The SCJS reported that, in 2019-20, 55% of adults said that the police in their local area were doing a good or excellent job, unchanged from 2018-19 (56%) but down from 61% in 2012-13.

Number of fires rose 10% in the last year. In 2021-22, there were 27,771 fires in Scotland, up 10% on 2020-21 and the second highest number in the last decade. There were 40 fire fatalities in 2021-22, the third lowest in the last decade.

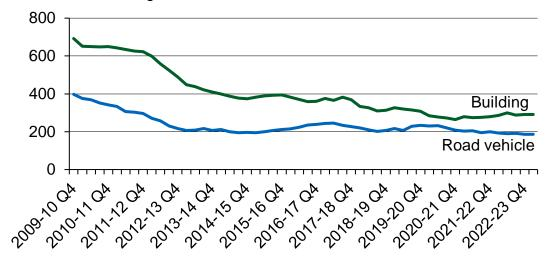


\* New \* Sharp fall in emergency hospital admissions due to assault since 2013-14. In 2022-23, there were 1,600 emergency hospital admissions due to assault, including 405 due to assault with a sharp object. These were, respectively, 48% and 31% lower than in 2013-14.

### Further detail on fire statistics

\*New \* There were 372 deliberate building fires in quarter 1 of 2023-24, up from 370 in the same guarter of 2022-23. Over the same period, the number of deliberate road vehicle fires fell from 185 to 182. There has been a long-term downward trend in deliberate building and deliberate road vehicle fires since this series began.

Deliberate building and road vehicle fires



The figures used in this chart are the average of the quarter in question and the three quarters prior, in order to allow for seasonal variation.

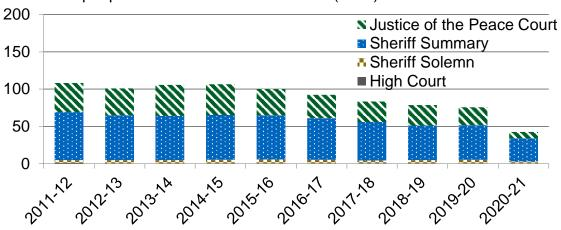
\* New \* Unwanted fire alarm signals (UFAS) describe avoidable false alarm signals from a workplace, either from an automatic fire alarm or from a person. There were 7,082 UFAS incidents in quarter 1 of 2023-24, which made up 26.7% of all incidents attended in that quarter. This is slightly down from the previous year where UFAS made up 27.3% of all incidents attended in that guarter.

## Criminal & Civil Proceedings

### Summary statistics on criminal and civil proceedings

► COVID-19 impacted the number of proceedings and convictions in 2020-21. The number of people convicted in Scottish courts fell by 44% from 2019-20 to 42.532.

Number of people convicted in Scottish courts (000s)



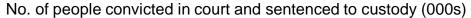
The 2020-21 data mainly reflects the impact of Covid-19 across the justice system, and should not be interpreted as indicative of longer term trends.

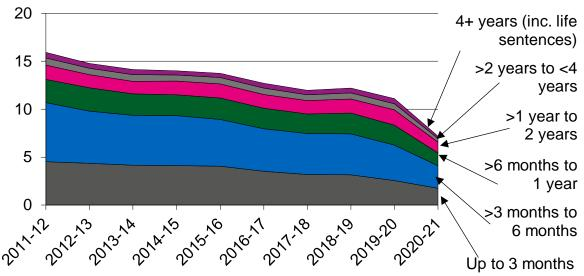
► Fall in convictions in almost all categories between 2019-20 & 2020-21. Convictions fell the most for motor vehicle offences (down 58%) and crimes of dishonesty (down 44%). However, convictions for crimes under the Domestic Abuse (Scotland) Act increased by 81% (383 convictions) in 2020-21 compared to 2019-20 (212 convictions). The course of conduct offence was only introduced in April 2019 and so to some extent an increase would be expected after the first year as it takes

time for evidence to build up and cases to progress through court.

Fall in numbers of community sentences issued, but rise in proportion in 2020-21. The number of community sentences in court fell by 42% between 2019-20 and 2020-21, from 16,661 to 9,741, in line with the fall seen in convictions overall due to the impact of COVID-19 on court business. The proportion of all convictions resulting in a community sentence rose to 23%, the highest in the past decade. The proportion split of sentence types this year is likely a function of the differing levels of capacity of the different court types operating during the year rather than indicative of any trend.

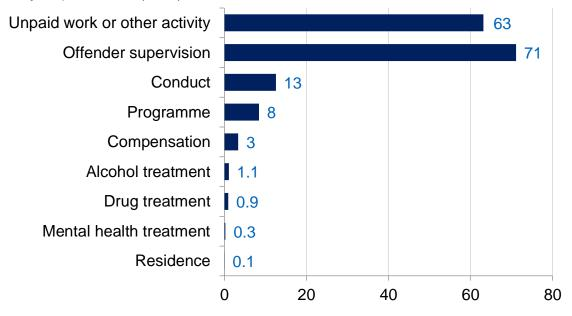
Average custodial sentence is under a year. For those who are convicted in court and sentenced to custody, the average sentence in 2020-21 was almost eleven months (329 days) in length. This was 8% shorter than in 2019-20, but 14% longer than in 2011-12 (9.5 months). The proportion of people receiving a sentence of up to one year or less remained unchanged at 75% in 2020-21, the lowest proportion of the last decade.





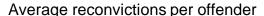
The 2020-21 data mainly reflects the impact of Covid-19 across the justice system, and should not be interpreted as indicative of longer term trends.

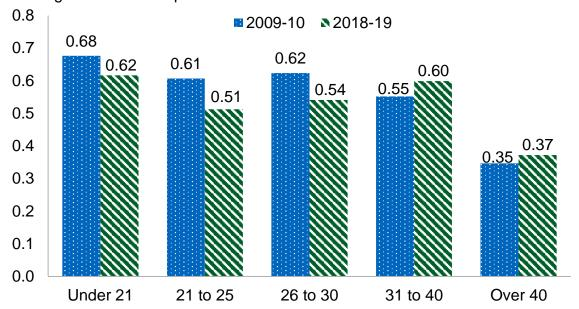
Community payback orders still more likely to have supervision than unpaid work. There were 12,150 community payback orders imposed in 2021-22. This was 49% higher than in 2020-21 but still 28% lower than in 2019-20. The difficulties with delivering unpaid work due to Covid-19 was a major factor in more orders being issued with offender supervision requirements (71%) than unpaid work or other activity requirements (63%).



Covid-19 impacted the reconviction rates for the 2019-20 cohort. The reconviction rate decreased across almost all categories. The overall reconviction rate was 24.1% in 2019-20, which is a 4.5 percentage point decrease from 28.6% in 2018-19. The data from the 2019-20 cohort mainly reflects the impact of COVID-19 across the justice system, and should not be interpreted as indicative of longer term trends.

▶ Prior to COVID-19 affected data, the average number of reconvictions per offender has decreased over time. The average number of reconvictions per offender was 8% lower in 2018-19 compared to 2009-10. The fall in the longer term was driven by younger age groups, with average reconvictions decreasing by 9% for under 21s, 16% for 21-25 year olds, and 13% for 26-30 year olds. In contrast, average reconvictions increased for the older age groups over the decade, with increases of 9% for 31-40 year olds and 7% for those aged over 40.

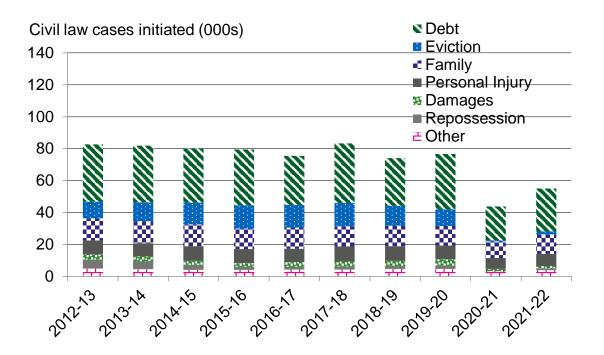




No. of children referred to SCRA on offence grounds down by five per cent in last 10 years. Statistics published by the Scottish Children's Reporter Administration (SCRA) show that, in 2022-23, 2,637 children were referred to the Reporter on offence grounds. This constitutes a decrease of 5% since 2013-14.

► The most recent ten years show a general downward trend in initiated cases, though the latest figures show some recovery from 2020-21. There were 53,866 civil law cases initiated across the Court of Session and sheriff courts in 2021-22 (excluding summary applications). This represents an increase of 23% from 2020-21.

► Most case types increased since 2020-21, except damages which fell marginally. The highest increases were in repossessions (up 1,204%) and evictions (up 200%). The increase in repossessions follows a large Covid-related fall in 2020-21 to a record low. The increase in initiations in 2021-22 brings numbers closer to the pre-pandemic levels but still 46% lower than in 2019-20. Evictions too are still substantially lower than pre-pandemic levels (84% down on 2019-20). Personal injury (up 12%) and family (up by 17%) recorded the lowest increases. Damages saw a 4% decrease from 2020-21.



## **Justice Journey Times**

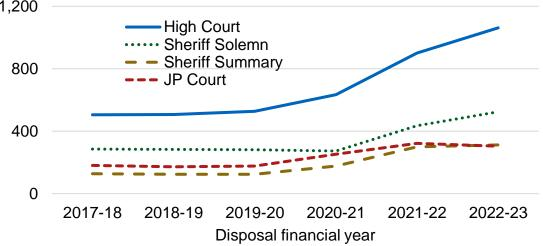
### Summary statistics on journey times in the Scottish criminal justice system

► COVID-19 impacted the journey times in the Scottish Criminal Justice system. Before the COVID-19 pandemic (up to and including 2019-20), 90% of accused reported to COPFS which were not marked for prosecution in court had their cases closed within one year of the offence being committed. This has fallen to 81% in the years during and following the pandemic. The same happened for accused prosecuted in criminal courts, during the pre COVID-19 period, 84% of the accused proceeded against in criminal courts had a disposal issued within one year of the offence being. However, since the beginning of the COVID-19 pandemic this percentage has decreased to 61%.

▶ Median journey times (from offence date to case closed) for cases closed by COPFS increased post pandemic and were longer for accused marked as "No Action". In 2022-23, median journey times for accused persons with a COPFS "No action" marking were around 11 weeks longer than for accused persons marked for direct measures (e.g. a warning letter or a fiscal fine).

Median journey times for accused prosecuted by courts (from offence date to verdict) increased post pandemic. Across all court types, median journey times of accused persons increased in 2021-22 (post pandemic) when compared to 2019-20 (pre pandemic). Furthermore, except for Justice of the Peace (JP) courts, all other court types saw an additional increase in median journey times over the latest financial year 2022-23. Median journey times for accused persons in solemn cases were longer than those for accused in summary cases.

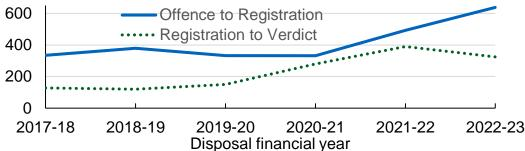




► The time associated with different parts of an accused person's journey in the justice system varies depending on the type of court their case is allocated. Median offence to registration time for accused persons in High court were around 21 months and median registration to verdict time were 11 months; offence to

registration time in Sheriff solemn court were around 10 months compared to 4 months for registration to verdict. In contrast, for sheriff summary courts registration to verdict times are in general longer than offence to registration times - median offence to registration journey times were around 2 months compared to a median of about 6 months for registration to verdict.

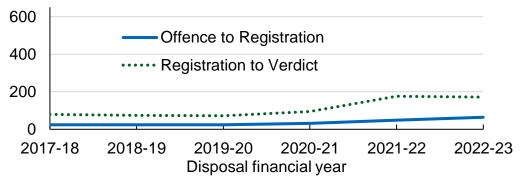
Median time (in days) - offence to registration and registration to verdict by type of court, High Court



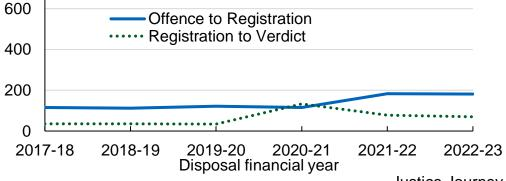
Median time (in days) - offence to registration and registration to verdict by type of court, Sheriff Solemn



Median time (in days) - offence to registration and registration to verdict by type of court, Sheriff Summary

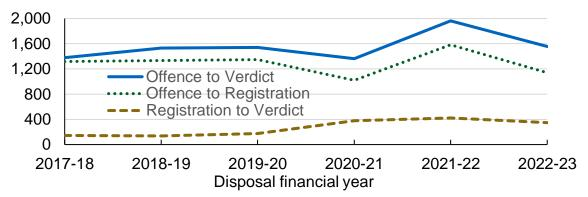


Median time (in days) - offence to registration and registration to verdict by type of court, Justice of the Peace

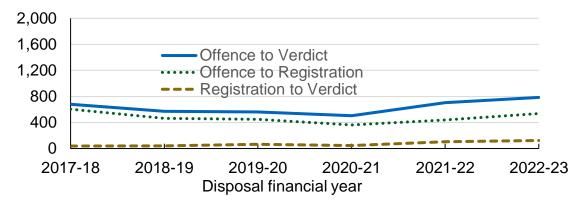


▶ There were differences in accused persons' journey times depending on the type of crime on registration. The longest journey times were observed for accused persons charged with at least one sexual crime and prosecuted in High court - with a median time of around four years in 2022-23.

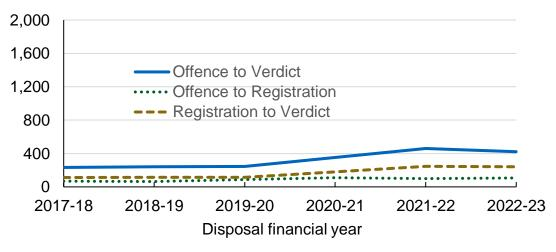
Median time (in days) - Offence to verdict, offence to registration and registration to verdict by type of court for sexual crimes group accused, High Court



Median time (in days) - Offence to verdict, offence to registration and registration to verdict by type of court for sexual crimes group accused, Sheriff Solemn



Median time (in days) - Offence to verdict, offence to registration and registration to verdict by type of court for sexual crimes group accused, Sheriff Summary



## **Prisons**

### **Summary statistics on prisons**

#### \* New \*

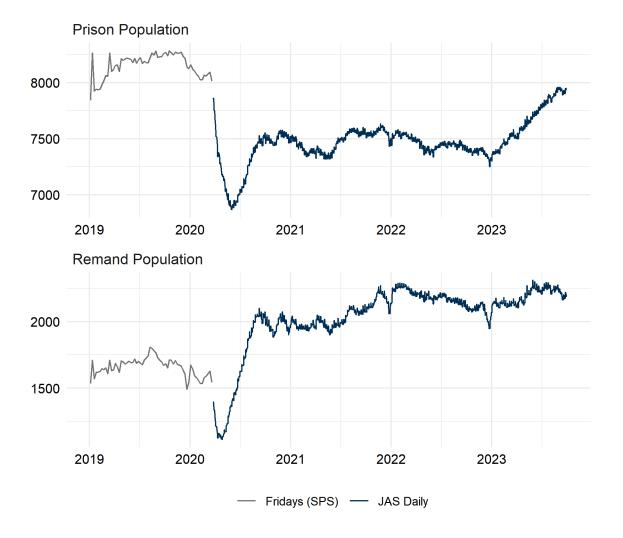
### ► The prison population has risen during 2023

In September 2023 (up until the morning of Sunday 1st October 2023):

- the population decreased by 17 to 7,937
- 2,198 were on remand: 1,842 (23%) untried & 356 (4%) awaiting sentence. 5,740 (72%) were serving a sentence.
- 61% of arrivals were untried (525 of 863), 20% awaiting sentence (172) and 19% sentenced (166)

While the overall prison population continues to be lower than pre-pandemic levels, there has been a sustained increase in 2023 and the number of people held on remand remains at a historic high (see charts below).

Chart: Prison populations (total and remand), January 2019 to 1st October 2023



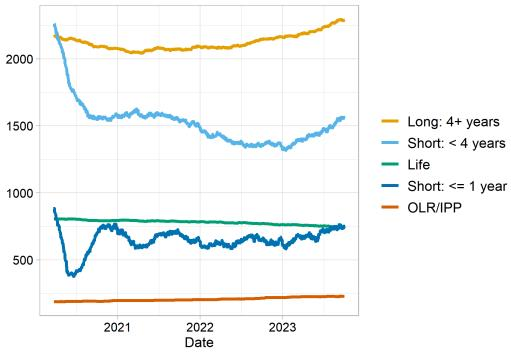
<u>Friday population figures published by the Scottish Prison Service</u>, show that the prison population rose from around 7,500 in April 2018 to around 8,300 in November 2019, but fell sharply in the early days of the lockdown in 2020. This was due to a fall in arrivals to custody and the early release of prisoners.

Following a rapid growth in the remand population to September 2020, the prison population stabilised between 7,300 and 7,600 across 2020-22. However, growth across 2023 has led to a higher prison population, reaching a post-pandemic maximum of 7,807 on 28<sup>th</sup> June 2023. This growth is driven by a rise in both remand and sentenced arrivals to custody. See the <u>Scottish Prison Population Projections</u> for more detail on these changing patterns.

The remand population was at its lowest point of 1,114 on 24<sup>th</sup> April 2020, but grew to over 2,000 by September 2020. Following a period of relative stability, the remand population has grown further. On 30<sup>th</sup> May 2023 it peaked at 2,312. People on remand are required by law to be housed separately from sentenced prisoners.

Change in the sentenced prison population varies by sentence length, as shown in the chart below. The populations serving short term overall sentences (less than 4 years) fell substantially and rapidly during 2020, whereas populations serving long term and indeterminate sentences remained at similar levels to pre-pandemic. The population serving life sentences has seen a small and gradual decline since 2020, which has continued in 2023. The population serving sentences of less than or equal to one year increased in the first months of 2023; that population has started to fall more recently. The population serving sentences of one to four years has increased during 2023. Populations serving overall sentences of more than four years, as well as those serving Orders of Lifelong Restriction, have seen continuous increases over a longer period and now exceed pre-pandemic levels.



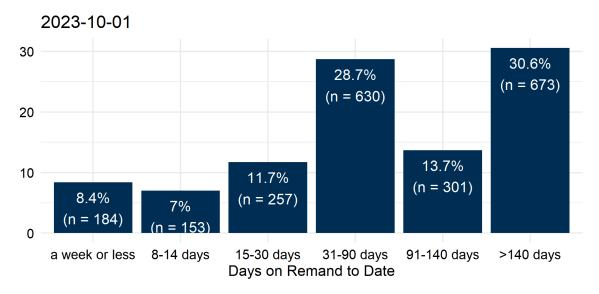


#### **Time on Remand to Date**

#### \* New \*

Among the 2,198 people on remand as of the morning of Sunday 1<sup>st</sup> October 2023, the median continuous time spent with this status to date was 76 days.

Chart: Banded continuous time on remand to date, % of remand population



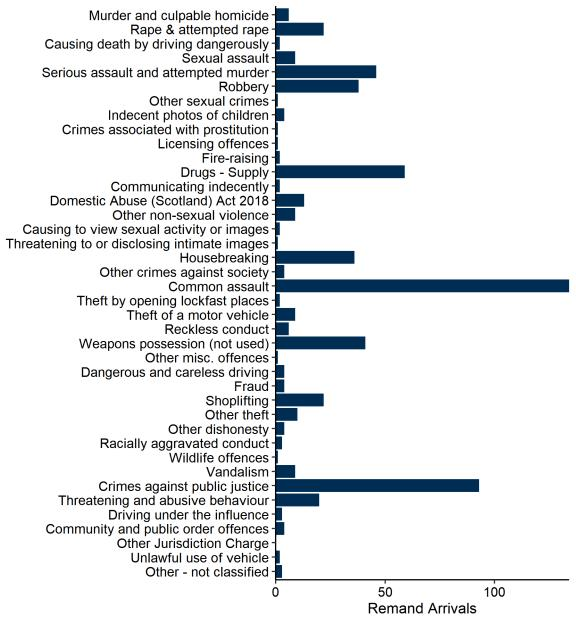
**Note**: The remand population includes individuals whose trial has commenced but not concluded, as well as those awaiting commencement of a trial. As a result, the figures referenced above reflect only that an individual has held the same status for an extended period, but do not reflect the relationship between these times on remand and the ongoing court procedure(s) to which they relate.

#### **Remand Arrival Offences**

#### \* New \*

There were 633 remand arrivals to prison with known offence types in September, awaiting trial or sentence for the following alleged offences.

Chart: Index offence category on entry of arrivals to remand



**Note:** Double-counting may occur where an individual arrives, is absent from prison for one or more nights in the month, and then returns before the end of the period. Where an individual has multiple alleged offence types in a single stint, the offence towards the top of the list in the chart is used as the index offence.

## Sources and Further **Information**

### Sources and further information

The information presented in this report is primarily drawn from a range of Official Statistics sources. In the case of fire and prisons statistics, more recent analysis of administrative data has been used, whilst recorded hate crime information comes from a Social Research publication.

#### Police activity:

- Quarterly Recorded Crime in Scotland bulletin. This contains National Statistics on crimes and offences recorded by the police in Scotland.
- Homicide in Scotland Statistics. Annual National Statistics on crimes of homicide recorded by the police in Scotland.
- Domestic Abuse Recorded by the Police in Scotland Statistics. Annual Official Statistics on police recorded domestic abuse in Scotland.
- Police Officer Quarterly Strength Statistics Scotland. Quarterly Official Statistics on the number of full-time equivalent police officers in Scotland.
- Characteristics of police recorded hate crime in Scotland: study. Social Research study into the nature of police recorded hate aggravated crimes in Scotland.

#### Courts and prisons data:

- Criminal Proceedings Statistics in Scotland. Annual National Statistics on criminal proceedings concluded in Scottish courts and on a range of measures available as alternatives to prosecution.
- Annual Civil Justice Statistics bulletin. This contains Official Statistics on civil justice and court reform as recorded by the Scottish Courts and Tribunals Service (SCTS).
- Scottish Prison Population statistics. Official statistics on Scottish prison populations, exploring population levels and composition and change over time.
- SCTS Official Statistics. Includes quarterly data on fines, financial penalty collection rates, and criminal court activity in Scotland.
- Journey Times in the Scottish Criminal Justice System. Assesses an accused person's criminal justice journey time from offence date to case conclusion or verdict.

#### Other:

- The Scottish Crime and Justice Survey (SCJS) is a large-scale social survey which asks people about their experiences and perceptions of crime and the justice system in Scotland. The most recent release was for 2019-20.
- Justice Social Work Statistics in Scotland. Annual National Statistics on justice social work activity in Scotland.

#### **Correspondence and enquiries**

For enquiries about this publication please contact:

Justice Analytical Services,

e-mail: <u>Justice\_Analysts@gov.scot</u>

If you would like to be consulted about statistical collections or receive notification of publications, please register your interest at <a href="https://example.com/The-Scottish-Government's-ScotStat-email-notification-service">The Scottish Government's ScotStat-email-notification-service</a>

Details of future publications can be found at <u>The Scottish Government's forthcoming</u> statistics publications page

#### **Crown Copyright**

You may use or re-use this information (not including logos) free of charge in any format or medium, under the terms of the Open Government Licence. More information can be found at <a href="https://example.com/The-National Archives">The National Archives</a>' Open Government Licence for public sector information page



© Crown copyright 2023



This publication is licensed under the terms of the Open Government Licence v3.0 except where otherwise stated. To view this licence, visit **nationalarchives.gov.uk/doc/open-government-licence/version/3** or write to the Information Policy Team, The National Archives, Kew, London TW9 4DU, or email: **psi@nationalarchives.gsi.gov.uk**.

Where we have identified any third party copyright information you will need to obtain permission from the copyright holders concerned.

This publication is available at www.gov.scot

Any enquiries regarding this publication should be sent to us at

The Scottish Government St Andrew's House Edinburgh EH1 3DG

ISBN: 978-1-83521-496-1 (web only)

Published by The Scottish Government, October 2023

Produced for The Scottish Government by APS Group Scotland, 21 Tennant Street, Edinburgh EH6 5NA PPDAS1373794 (10/23)

www.gov.scot